# TRUVE

# **ACCESS & POWER INTEGRATION**





Easily combine Altronix power/accessories

...with the industry's leading access manufacturers

# TRUVE

Altronix Trove™ access and power integration solutions easily combine Altronix power and accessories with access controllers available from the industry's leading manufacturers. A variety of backplanes offer a wide range of scalable access and power configurations. This solution simplifies board layout and wire management, while reducing installation and labor costs. Customize your access control with Trove.



#### O Why Altronix Trove?

 Trove enclosures and backplanes accommodate the following access manufacturers:

AMAG - Bosch - CDVI - DMP - HID/Vertx - Honeywell - Kantech Keyscan - Mercury - Paxton - ProdataKey - SALTO - Sielox -Software House - ZKTeco ...and more to come!

- Trove's removable backplanes allow you to configure and test prior to on-site installation.
- Trove simplifies board layout and wire management.
- Trove reduces installation time and costs which increase profits!
- Trove enclosures are available in 3 sizes and have convenient knockout configurations with ample room for wiring and space to accommodate batteries.
- Trove products are UL Listed in the U.S. and Canada when installing Altronix power / sub-assemblies with or without Lenel Access controllers.
   They are compatible with myriad access manufacturers.
- Trove features optional LINQ<sup>™</sup> Networked Power Management Technology

   remotely monitor, control and report power/diagnostics,
   streamlining service and maintenance operations by leveraging
   the network. A built-in timer can reset devices automatically
   on a schedule.
- Trove includes mounting hardware, cam lock and tamper switch(es).
- Trove products are proudly Made in the U.S.A.

Altronix.com offers a free online Trove System Design Tool to further simplify the product selection and design process:

www.altronix.com/system\_design\_tools/trove



#### TROVE1 BACKPLANES ACCOMMODATE THE FOLLOWING ACCESS MANUFACTURERS:

#### CDVI, DMP, HID / VERTX, MERCURY / LENEL, PRODATAKEY, SALTO

- Knockouts accommodate up to 1.5" conduit
- Accommodates two (2) 12VDC/7AH batteries

Dimensions: 18" H x 14.5" W x 4.625" D

#### TROVE2 BACKPLANES ACCOMMODATE THE FOLLOWING ACCESS MANUFACTURERS:

#### AMAG, BOSCH, CDVI, DMP, HID / VERTX, HONEYWELL, KANTECH, KEYSCAN, MERCURY / LENEL, PAXTON, SALTO, SIELOX, SOFTWARE HOUSE, ZK-TECO

- Knockouts accommodate up to 2" conduit
- Accommodates four (4) 12VDC/12AH batteries

Dimensions: 27.25" H x 21.5" W x 6.5" D

#### TROVE3 BACKPLANES ACCOMMODATE THE FOLLOWING ACCESS MANUFACTURERS:

#### CDVI, HID / VERTX, HONEYWELL, MERCURY / LENEL, SOFTWARE HOUSE

- Knockouts accommodate up to 2" conduit
- Accommodates four (4) 12VDC/12AH batteries

Dimensions: 36.25" H x 30.125" W x 7.06" D

#### TROVE ENCLOSURE FEATURES:

- 16 AWG grey enclosure
- Knockouts accommodate up to 2" conduit
- Ample space for wiring
- Includes cam lock, tamper switch(es) and mounting hardware.





Accommodates Altronix Power/Accessories with Any Manufacturers Boards/Equipment

Trove Model	Description	Accommodates	Battery Capacity	Dimensions (H x W x D)			
Trove 2 Series							
TROVE2BL2	Enclosure + Backplane	Any Manufacturers Boards/Equipment	Four (4) 12VDC / 12AH max.	27.25" x 21.5" x 6.5"			
TBL2	Backplane only	Any Mandiacturers boards/Equipment	N/A	25.375" x 19.375" x 0.5"			
		Trove 3 Series					
TROVE3BL3	Enclosure + Backplane	Any Manufacturers Boards/Equipment	Four (4) 12VDC / 12AH max.	36.25" x 30.125" x 7.06"			
TBL3	Backplane only	Any ivianulacturers boards/Equipment	N/A	34"H x 28" x 0.5"			

These models allow you the option of drilling your own mounting holes to accommodate the access controller boards, power supplies and accessories to customize your own access system.







#### Accommodates Altronix Power/Accessories with AMAG Access Controllers

Trove Model	Description	Typical Application	Accommodates the following AMAG Access Controllers	Battery Capacity	Dimensions (H x W x D)
			Trove 2 Series		
TROVE2AM2	Enclosure + Backplane	10 Dooro	M2150-2DC, M2150-4DC, M2150-AC24/4, M2150-2DBC, M2150-4DBC, M2150-8DBC	Four (4) 12VDC / 12AH max.	27.25" x 21.5" x 6.5"
TAM2	Backplane only	12-Doors		N/A	25.375" x 19.375" x 0.5"

#### Altronix / AMAG 8-Door Access System with Power









#### Access, Intrusion and Power Integration -

#### Accommodates Altronix Power/Accessories with BOSCH Controllers

Trove Model	Description	Typical Application	Accommodates the following BOSCH Controllers	Battery Capacity	Dimensions (H x W x D)
			Trove 2 Series		
TROVE2BH2	Enclosure + Backplane	Accommodates Intrusion and	D7412GV4, D9412GV4, B8512G, B9512G, B520, B901, B299, B600, D8128D, D8125/MUX,	Four (4) 12VDC / 12AH max.	27.25" x 21.5" x 6.5"
TBH2	Backplane only	Access Control Devices	D8129, D125B, D129, D132A, D192G, D8130, B208, B308, B426, B450, ICP-SDI-9114	N/A	25.375" x 19.375" x 0.5"

#### Altronix / BOSCH 6-Door Access System with 40 Intrusion Points









#### Accommodates Altronix Power/Accessories with CDVI Access Controllers

Trove Model	Description	Typical Application			Dimensions (H x W x D)
			Trove 1 Series		
TROVE1C1	Enclosure + Backplane	8-Doors	A22NB	Two (2) 12VDC / 7AH max.	18" x 14.5" x 4.625"
TC1	Backplane only	0-00013	AZZIND	N/A	16.625" x 12.5" x 0.5"
			Trove 2 Series		
TROVE2CV2	Enclosure + Backplane	10-Doors	ACOND	Four (4) 12VDC / 12AH max.	27.25" x 21.5" x 6.5"
TCV2	Backplane only	10-00018	A22NB	N/A	25.375" x 19.375" x 0.5"
			Trove 3 Series		
TROVE3CV3	Enclosure + Backplane	20-Doors	A22NB	Four (4) 12VDC / 12AH max.	36.25" x 30.125" x 7.06"
тсvз	Backplane only	ZU-D0018		N/A	34"H x 28" x 0.5"

#### Altronix / CDVI 4-Door Access System with Power









#### Pre-assembled Kits Accommodate CDVI Access Controllers

Trove Kit Model (Enclosure + Backplane)	Typical Application	Altronix Power/Sub Assemblies Included  Accommodates the following CDVI Access Control		Battery Capacity
		Trove 2 Series Kits - Enclosure +	Backplane	
T2CVK33F10	10-Doors	2-EFLOW6NB, 2-MOM5	A22NB	Four (4) 12VDC / 12AH max.
Networkable Kits				
T2CVK33F10Q	10-Doors	2-EFLOW6NB, LINQ2, 2-MOM5	A22NB	Four (4) 12VDC / 12AH max.

#### Altronix / CDVI 10-Door Access System with Power



# Altronix



#### Access and Power Integration -

#### Accommodates Altronix Power/Accessories with **DMP** Access Controllers

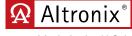
Trove Model	Description	Typical Application	Accommodates the following DMP Access Controllers	Battery Capacity	Dimensions (H x W x D)
			Trove 1 Series		
TROVE1DM1	Enclosure + Backplane	8-Doors	794 / 794N	Two (2) 12VDC / 7AH max.	18" x 14.5" x 4.625"
TDM1	Backplane only	0-00012	734 / 734N	N/A	16.625" x 12.5" x 0.5"
			Trove 2 Series		
TROVE2DM2	Enclosure + Backplane	16 Doors	734 / 734N	Four (4) 12VDC / 12AH max.	27.25" x 21.5" x 6.5"
TDM2	Backplane only	16-Doors		N/A	25.375" x 19.375" x 0.5"

#### Altronix / DMP 8-Door Access System with Power



Altronix / DMP 4-Door Access System with Power









#### Accommodates Altronix Power/Accessories with HID / VERTX Access Controllers

Trove Model	Description	Typical Application	Accommodates the following HID/VERTX Access Controllers	Battery Capacity	Dimensions (H x W x D)
			Trove 1 Series		
TROVE1V1	Enclosure + Backplane	8-Doors	V100, V200, V300, V1000 or V2000 Available from Authentic HID Partners:	Two (2) 12VDC / 7AH max.	18" x 14.5" x 4.625"
TV1	Backplane only	0-00012	Avigilon, cbord, Genetec, IMRON, Open Options, PCSC	N/A	16.625" x 12.5" x 0.5"
			Trove 2 Series		
TROVE2V2	Enclosure + Backplane	12-Doors	V100, V200, V300, V1000 or V2000 Available from Authentic HID Partners:	Four (4) 12VDC / 12AH max.	27.25" x 21.5" x 6.5"
TV2	Backplane only	12-00013	Avigilon, cbord, Genetec, IMRON, Open Options, PCSC	N/A	25.375" x 19.375" x 0.5"
			Trove 3 Series		
TROVE3V3	Enclosure + Backplane	30-Doors	V100, V200, V300, V1000 or V2000 Available from Authentic HID Partners:	Four (4) 12VDC / 12AH max.	36.25" x 30.125" x 7.06"
TV3	Backplane only	20-D0012	Avigilon, cbord, Genetec, IMRON, Open Options, PCSC	N/A	34"H x 28" x 0.5"
			Trove 2 and Trove 3 Door Backplane		
TMV2	Door Backplane only	12-Doors	V100, V200, V300, V1000 or V2000 Available from Authentic HID Partners: Avigilon, cbord, Genetec, IMRON, Open Options, PCSC	N/A	23.75" x 18" x 0.5"

#### Altronix / HID/VERTX 20-Door Access System with Power



#### Altronix / HID/VERTX 8-Door Access System with Power



#### Altronix / HID/VERTX 2-Door Access System with Power





## **Honeywell**

Access and Power Integration -


#### Accommodates Altronix Power/Accessories with HONEYWELL Access Controllers

Trove Model	Description	Typical Application	Accommodates the following HONEYWELL Access Controllers	Battery Capacity	Dimensions (H x W x D)
			Trove 2 Series		
TROVE2HW2	Enclosure + Backplane	10-Doors	PR032IC, PR032E1PS, PR032R2, PR032IN, PR032OUT,	Four (4) 12VDC / 12AH max.	27.25" x 21.5" x 6.5"
THW2	Backplane only	10-00018	PW6K2E2PS, PW6K1IC, PW6K1IN, PW6K10UT, PW6K1R2, PW6K1ICE, PW6K1R1E	N/A	25.375" x 19.375" x 0.5"
TROVE2HN2	Enclosure + Backplane	8-Doors	NXC1, NXC1 with NXD1, NXC1 with NXD2, NX4,	Four (4) 12VDC / 12AH max.	27.25" x 21.5" x 6.5"
THN2	Backplane only	0-00013	NX4IN, NX4OUT	N/A	25.375" x 19.375" x 0.5"
			Trove 2 Series		
TROVE3HW3	Enclosure + Backplane	16-Doors	PRO32IC, PRO32E1PS, PRO32R2, PRO32IN, PRO32OUT,	Four (4) 12VDC / 12AH max.	36.25" x 30.125" x 7.06"
THW3	Backplane only	10-00018	PW6K2E2PS, PW6K1IC, PW6K1IN, PW6K10UT, PW6K1R2, PW6K1ICE, PW6K1R1E	N/A	34"H x 28" x 0.5"

### Altronix / Honeywell NetAXS 8-Door Access System with Power



#### Altronix / Honeywell ProWatch and Win-Pak 12-Door Access System with Power









Accommodates Altronix Power/Accessories with KANTECH Access Controllers

Trove Model	Description	Typical Application	Accommodates the following KANTECH Access Controllers	Battery Capacity	Dimensions (H x W x D)
			Trove 2 Series		
TROVE2KH2	Enclosure + Backplane	10 Dooro	KT-300, KT-400, KT-MOD-INP16, KT-MOD-OUT16	Four (4) 12VDC / 12AH max.	27.25" x 21.5" x 6.5"
TKH2	Backplane only	12-Doors		N/A	25.375" x 19.375" x 0.5"



Altronix / Kantech 12-Door Access System with Power





KEYSCAN ACCESS CONTROL SYSTEMS

Access and Power Integration -

Accommodates Altronix Power/Accessories with KEYSCAN Access Controllers

Trove Model	Description	Typical Application	Accommodates the following KEYSCAN Access Controllers	Battery Capacity	Dimensions (H x W x D)
			Trove 2 Series		
TROVE2KA2	Enclosure + Backplane	Q Doors	250B, 4500B, 8500B, CIM, DPS15 and OCB8	Four (4) 12VDC / 12AH max.	27.25" x 21.5" x 6.5"
TKA2	Backplane only	8-Doors		N/A	25.375" x 19.375" x 0.5"







#### Pre-assembled Kits Accommodate **Keyscan** Access Controllers

Trove Kit Model (Enclosure + Backplane)	Typical Application Altronix Power/Sub Assemblies Included		Accommodates the following KEYSCAN Access Controllers	Battery Capacity	
		Trove 2 Series Kits - Enclosure + B	ackplane		
T2KK3F8	8-Doors	EFLOW6NB, ACM8, T16100	250B, 4500B, 8500B,	Four (4)	
T2KK3F8D	0-D00IS	EFLOW6NB, ACM8CB, T16100	CIM, DPS15 and OCB8	12VDC / 12AH max.	
Networkable Kits					
T2KK3F8Q	8-Doors	EFLOW6NB, LINQ2, ACM8, T16100	250B, 4500B, 8500B,	Four (4) 12VDC / 12AH max.	
T2KK3F8DQ	0-D00I2	EFLOW6NB, LINQ2, ACM8CB, T16100	CIM, DPS15 and OCB8		

PTC versions include "D" in the model number (ie. T2KK3F8D)



### Altronix / KeyScan 8-Door Access System with Power









#### Accommodates Altronix Power/Accessories with Mercury / Lenel Access Controllers

Trove Model	Description	Typical Application	Accommodates the following MERCURY Access Controllers	Accommodates the following <b>UL Listed</b> LENEL Access Controllers	Battery Capacity	Dimensions (H x W x D)
TM400	Enclosure	3-Doors	EP1501, EP1502, EP4502, MR16IN, MR16OUT, MR50, MR51e or MR52	LNL-1100, LNL1200, LNL-1300, LNL-1300e, LNL-1320 LNL-2210, LNL-2220, LNL-4420	N/A	12.25" x 15.5" x 4.5"
			Trove 1 Serie	es		
TROVE1M1	Enclosure + Backplane	Q Doors	EP1501, EP1502, EP2500,	LNL-1100, LNL1200, LNL-1300, LNL-1300e,	Two (2) 12VDC / 7AH max.	18" x 14.5" x 4.625"
TM1	Backplane only	8-Doors	EP4502, MR16IN, MR16OUT, MR50, MR51e, MR52	LNL-1320 LNL-2210, LNL-2220, LNL-4420	N/A	16.625" x 12.5" x 0.5"
			Trove 2 Serie	S		
TROVE2M2	Enclosure + Backplane	10 Dague	EP1501, EP1502, EP2500, EP4502, MR16IN, MR16OUT,	6IN, MR160UT, LNL-1300, LNL-1300e,	Four (4) 12VDC / 12AH max.	27.25" x 21.5" x 6.5"
TM2	Backplane only	12-Doors	MR50, MR51e, MR52, MUX8 and Genetec Synergis Cloud Link (Altronix GB1 bracket required)	LNL-1320, LNL-2210, LNL-2220, LNL-3300, LNL-4420, LNL-8000	N/A	25.375" x 19.375" x 0.5"
			Trove 3 Serie	S		
TROVE3M3	Enclosure + Backplane	24-Doors	EP1501, EP1502, EP2500, EP4502, MR16IN, MR160UT, MR50, MR51e, MR52, MUX8 and	LNL-1100, LNL-1200, LNL-1300, LNL-1300e, LNL-1320, LNL-2210,	Four (4) 12VDC / 12AH max.	36.25" x 30.125" x 7.06"
TM3	Backplane only	24-00015	Genetec Synergis Cloud Link (Altronix GB1 bracket required)	LNL-1320, LNL-2210, LNL-2220, LNL-3300, LNL-4420, LNL-8000	N/A	34"H x 28" x 0.5"
			Trove 2 and Trove 3 Doo	or Backplane		
TMV2	Door Backplane only	12-Doors	EP1501, EP1502, EP2500, EP4502, MR16IN, MR16OUT, MR50, MR51e, MR52, MUX8 and Genetec Synergis Cloud Link (Altronix GB1 bracket required)	LNL-1100, LNL-1200, LNL-1300, LNL-1300e, LNL-1320, LNL-2210, LNL-2220, LNL-3300, LNL-4420, LNL-8000	N/A	23.75" x 18" x 0.5"



Altronix Mercury / LENEL 3-Door Access System




UL Listed in the U.S. and Canada when installing Lenel access controllers with or without Altronix power/sub-assemblies.

UL Listed in the U.S. and Canada when installing Altronix power/sub-assemblies.

Altronix / LENEL 4-Door UL Listed Access System with Power







Altronix / Mercury Versatile Access System with Power

Altronix / Mercury Pre-assembled Kit 16-Door Access System with Power





Altronix / Mercury 12-Door Access System including I/O boards with Power, utilizing TMV2 door backplane







#### Pre-assembled Kits Accommodate Mercury Access Controllers

	u Nilo Acc	commodate <b>Mercury</b> Access Controllers	Accommodates	
Trove Kit Model (Enclosure + Backplane)	Typical Application			Accommodates the following UL Listed LENEL Access Controllers
	Tr	ove 1 Series Kits - Enclosure + Backplane		
T1MK1F4	4-Doors	EFLOW4NB, ACM4	EP1501, EP1502,	
T1MK1F4D	4-00013	EFLOW4NB, ACM4CB	EP2500,	
	Tr	ove 2 Series Kits - Enclosure + Backplane	EP4502, MR16IN,	
T2MK3F4	4-Doors	EFLOW6NB, ACM4, VR6, PDS8	MR160UT,	
T2MK3F8	8-Doors	EFLOW6NB, ACM8, VR6, PDS8	MR50, - MR51e,	
T2MK7F8	0-00012	EFLOW104NB, ACM8, VR6, PDS8	MR52,	
T2MK3F4D	4-Doors	EFLOW6NB, ACM4CB, VR6, PDS8CB	MUX8	
T2MK3F8D	0. Daawa	EFLOW6NB, ACM8CB, VR6, PDS8CB	(T1MK1F4D does not	
T2MK7F8D	8-Doors	EFLOW104NB, ACM8CB, VR6, PDS8CB	accommodate MUX8 and EP2500)	
Networkable Kits			A a il a la la fue se	LNL-1100,
T2MK3F4Q	4-Doors	EFLOW6NB, LINQ2, ACM4, VR6, PDS8	Available from Authentic	LNL-1200,
T2MK3F8Q	8-Doors	EFLOW6NB, LINQ2, ACM8, VR6, PDS8	Mercury Partners:	LNL-1300, LNL-1300e, LNL-1320 LNL-2210, LNL-2220,
T2MK7F8Q	0-00012	EFLOW104NB, LINQ2, ACM8, VR6, PDS8	AccessNsite,	
T2MK3F4DQ	4-Doors	EFLOW6NB, LINQ2, ACM4CB, VR6, PDS8CB	Avigilon, BadgePass,	
T2MK3F8DQ	O Dooro	EFLOW6NB, LINQ2, ACM8CB, VR6, PDS8CB	BluBox,	LNL-3300,
T2MK7F8DQ	8-Doors	EFLOW104NB, LINQ2, ACM8CB, VR6, PDS8CB	Feenics, Genetec,	LNL-4420, LNL-8000
	Trove 2 Series	Kits - Enclosure + Backplane + TMV2 Door Backplane	Identicard,	(T1MK1F4D
T2MK75F16		EFLOW102NB, EFLOW104NB, 2 - ACM8, PD8UL	IMRON, Johnson Controls,	does not accommodate
T2MK77F16	16-Doors	2 - EFLOW104NB, 2 - ACM8, VR6, PDS8	Kastle,	LNL-3300)
T2MK75F16D	10-00012	EFLOW102NB, EFLOW104NB, 2 - ACM8CB, PD8ULCB	Keri Systems, Lenel,	
T2MK77F16D		2 - EFLOW104NB, 2 - ACM8CB, VR6, PDS8CB	LockState,	
Networkable Kits			Maxxess, Midpoint Security,	
T2MK75F16Q		EFLOW102NB, EFLOW104NB, LINQ2, 2 - ACM8, PD8UL	NLSS,	
T2MK77F16Q	16-Doors	2 - EFLOW104NB, LINQ2, 2 - ACM8CB, VR6, PDS8CB	Open Options, Panasonic Video	
T2MK75F16DQ	10 00013	EFLOW102NB, EFLOW104NB, LINQ2, 2 - ACM8CB, PD8ULCB	Insight,	
T2MK77F16DQ		2 - EFLOW104NB, LINQ2, 2 - ACM8CB, VR6, PDS8CB	Quintron, RS2,	
	Tr	ove 3 Series Kits - Enclosure + Backplane	S2 Security,	
T3MK75F16	16-Doors	EFLOW102NB, EFLOW104NB, 2 - ACM8, PD8UL	Schneider Electric, Vanderbilt	
T3MK75F16D	10 50010	EFLOW102NB, EFLOW104NB, 2 - ACM8CB, PD8ULCB		

PTC versions include "D" in the model number (ie. T2MK75F16D)

All above models accommodate four (4) 12VDC / 12AH batteries (except T1MK1F4D)







#### Accommodates Altronix Power/Accessories with **Paxton** Access Controllers

Trove Model	Description	Typical Application	Accommodates the following PAXTON Access Controller	Battery Capacity	Dimensions (H x W x D)
			Trove 2 Series		
TROVE2PX2	Enclosure + Backplane	Accommodates	Not? Plus Controller	Four (4) 12VDC / 12 AH max.	27.25" x 21.5"x 6.5"
TPX2	Backplane only	up to 8-Doors	Net2 Plus Controller	N/A	25.375" x 19.375" x 0.5"

Altronix / Paxton 8-Door Access System with Power







#### Accommodates Altronix Power/Accessories with **ProdataKey** Access Controllers

Trove Model	Description	Typical Application	Accommodates the following PRODATAKEY Access Controller	Battery Capacity	Dimensions (H x W x D)
			Trove 1 Series		
TROVE1PD1	Enclosure + Backplane	O4 Doors	DM 07 FIOF F	Two (2) 12VDC / 7AH max.	18" x 14.5" x 4.625"
TPD1	Backplane only	24-Doors	PM-07-EI0E-E	N/A	16.625" x 12.5" x 0.5"

#### Altronix / PDK 16-Door Access System with Power








#### Accommodates Altronix Power/Accessories with SALTO Access Controllers

Trove Model	Description	Typical Application	Accommodates the following SALTO Access Controller	Battery Capacity	Dimensions (H x W x D)
			Trove 1 Series		
TROVE1SA1	Enclosure + Backplane	Q Dooro	CU42E0, CU4EB8, CU4200	N/A	18" x 14.5" x 4.625"
TSA1	Backplane only	8-Doors		N/A	16.625" x 12.5" x 0.5"

#### Altronix / SALTO 8-Door Access System with Power







#### Accommodates Altronix Power/Accessories with Sielox Access Controllers

Trove Model	Description	Typical Application	Accommodates the following SIELOX Access Controller	Battery Capacity	Dimensions (H x W x D)
			Trove 2 Series		
TROVE2SL2	Enclosure + Backplane	16 Doors	AC 1700	Four (4) 12VDC / 12AH max.	27.25" x 21.5" x 6.5"
TSL2	Backplane only	16-Doors	AC-1700	N/A	25.375" x 19.375" x 0.5"



#### Altronix / Sielox 16-Door Access System with Power





## SOFTWARE HOUSE

Access and Power Integration -

Accommodates Altronix Power/Accessories with Software House Access Controllers

Trove Model	Description	Typical Application	Accommodates the following SOFTWARE HOUSE Access Controllers	Battery Capacity	Dimensions (H x W x D)
			Trove 2 Series		
TROVE2SH2	Enclosure + Backplane	16-Doors	iStar ACM SE, iStar Pro ACM, iStar Pro GCM, iStar Ultra GCM,	Four (4) 12VDC / 12AH max.	27.25" x 21.5" x 6.5"
TSH2	Backplane only	10-00018	iStar Ultra ACM, i8, r8, i8 CSI	N/A	25.375" x 19.375" x 0.5"
			Trove 3 Series		
TROVE3SH3	Enclosure + Backplane	16-Doors	iStar ACM SE, iStar Pro ACM,	Four (4) 12VDC / 12AH max	36.25" x 30.125" x 7.06"
TSH3	Backplane only	10-00018	iStar Pro GCM, iStar Ultra GCM, iStar Ultra ACM, i8, r8, i8 CSI	N/A	34" x 28" x 0.5"



Altronix / Software House 16-Door Access System with Power



### SOFTWARE HOUSE

Access and Power Integration -

#### Pre-assembled Kits Accommodate **Software House** Access Controllers

Trove Kit Model (Enclosure + Backplane)	Typical Application	Altronix Power/Sub Assemblies Included	Accommodates the following Software House Access Controllers	Battery Capacity	Dimensions (H x W x D)
		Trove 2 Series Kits - Enclosure	e + Backplane		
T2SK7F8	8-Doors	EFLOW104NB, ACM8, VR6, PDS8, RSB2	iStar ACM SE, iStar Pro ACM, Star Pro GCM, iStar Ultra GCM,	Four (4) 12VDC / 12AH max.	27.25" x 21.5" x 6.5"
T2SK7F8D	0-00015	EFLOW104NB, ACM8CB, VR6, PDS8CB, RSB2	iStar Ultra ACM, i8, r8, i8 CSI		
		Trove 3 Series Kits - Enclosure	+ Backplane		
T3SK75F8	8-Doors	EFLOW104NB, EFLOW102NB, ACM8, PD8UL, RSB2	iStar ACM SE, iStar Pro ACM, Star Pro GCM, iStar Ultra GCM,	Four (4) 12VDC / 12AH max.	36.25" x 30.125"
T3SK75F8D	0-00015	EFLOW104NB, EFLOW102NB, ACM8CB, PD8ULCB, RSB2	iStar Ultra ACM, i8, r8, i8 CSI		x 7.06"
T3SK75F16	16-Doors	EFLOW104NB, EFLOW102NB, 2-ACM8, PD8UL, RSB2	iStar ACM SE, iStar Pro ACM,	Four (4) 12VDC / 12AH max.	36.25" x 30.125"
T3SK75F16D	10-00018	EFLOW104NB, EFLOW102NB, 2-ACM8CB, PD8ULCB, RSB2	iStar Pro GCM, iStar Ultra GCM, iStar Ultra ACM, i8, r8, i8 CSI		x 7.06"

PTC versions include "D" in the model number (ie. T3SK75F8D) All above models accommodate four (4) 12VDC / 12AH batteries

Altronix / Software House 8-Door Access System with Power









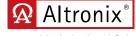
#### Accommodates Altronix Power/Accessories with **ZKTecoUSA** Access Controllers

Trove Model	Description	Typical Application	Accommodates the following ZKTecoUSA Access Controllers	Battery Capacity	Dimensions (H x W x D)
			Trove 2 Series		
TROVE2Z2	Enclosure + Backplane	22 Dooro	ZKTeco SMB/Pro Series C3 and In Bio 1,2 and 4 Door Controllers.	Four (4) 12VDC / 12AH max.	27.25" x 21.5" x 6.5"
TZ2	Backplane only	32-Doors		N/A	25.375" x 19.375" x 0.5"



#### Altronix / ZKTeco 16-Door Access System with Power










Power Supply/Chargers for TROVE Series ————————————————————————————————————						
Model	Total Output Power	Number of Outputs	Built-in Battery Charger	Fire Alarm Disconnect, Low Power Cut-off, Over Voltage Protection	Input	Dimensions (L x W x H)
	eFlow Series Enhanced Power Supply/Chargers					
eFlow4NB	12VDC or 24VDC @ 4A	2				4.6" x 7.5" x 1.6"
eFlow6NB	12VDC or 24VDC @ 6A	(1 main output			115VAC	4.6" x 7.5" x 1.6"
eFlow102NB	12VDC @ 10A	plus 1 - 1A Class 2 rated		(220VAC available)	4.6" x 7.625" x 1.875"	
eFlow104NB	24VDC @ 10A	power-limited aux output)	1		,	4.6" x 8.25" x 1.6"



Model	Total Output Power	Number of Outputs	Built-in Battery Charger	Input	Dimensions (L x W x H)		
	ULX Series Power Supply/Chargers						
AL400ULXB2	12VDC @ 4A or 24VDC @ 3A				4.5" x 7.1" x 1.44"		
AL600ULXB	12VDC or 24VDC @ 6A	1		115VAC	4.5" x 7.1" x 2.6"		
AL1012ULXB	12VDC @ 10A	1	,	(220VAC available)	4.5" x 7.5" x 2.25"		
AL1024ULXB2	24VDC @ 10A			,	4.5" x 8.4" x 1.95"		







#### Power Distribution / Sub Assemblies for TROVE Series

Model	Description		Dimensions
ACM4 / ACM4CB	4-Output Access Power Controller	4	5.175" x 3.36" x 1.25"
ACM8 / ACM8CB	8-Output Access Power Controller	8	8" x 4.5" 1.25"
ACMS8 / ACMS8CB	Dual Input, 8-Output Access Power Controller	8	8" x 4.5" 1.25"
ACMS8K1 / ACMS8CBK1	Dual Input, 8-Output Access Power Controller and Voltage Regulator Kit	8	8" x 4.5" 2.125"
PD4UL / PD4ULCB	4-Output Power Distribution Module	4	5.21" x 3.25" x 1"
PD8UL / PD8ULCB	8-Output Power Distribution Module	8	5.21" x 3.25" x 1"
PDS8 / PDS8CB	Dual Input, 8-Output Power Distribution Module	8	5.375" x 3" x 1"
PDS8K1 / PDS8CBK1	Dual Input, 8-Output Power Distribution Module and Voltage Regulator Kit	8	5.375" x 3" x 2"
PD16W / PD16WCB	16-Output Power Distribution Module	16	5.875" x 6" x 0.95"
M0M5	5-Output Power Distribution Module with Fire Alarm Interface	5	5.25" x 3.5" x 1"
LINQ8PD / LINQ8PDCB	LINQ8PD / LINQ8PDCB  8-Output Network Power Distribution Module - Control, Monitor and report Power/Diagnostics		5.5" x 3.625" x 0.96"
LINQ2	LINQ2  Network Communication Module - Connects up to 2-eFlow Power Supply/Chargers		3.25" x 3.65" x 0.96"
VR6	Voltage Regulator - For use with PDS8/CB, ACMS8/CB or LINQ8PD/CB	1	5.375" x 3" x 1"

# Altronix<sup>®</sup>

#### Optional Accessories for TROVE Series

Model	Description			
BL3	18" Battery Leads (black and red)			
BL4	8" Battery Series Jumper (yellow)			
BL6	68" Battery Leads (black and red)			
BT126	12VDC / 7AH Rechargeable Battery			
BT1212	12VDC / 12AH Rechargeable Battery			
GB1	Altronix Adapter Plate for Genetec Synergis Cloud Link			
RSB2	Rocker Switch Bracket - Includes two (2) Master Power ON/OFF Switches and Wires			
SPACER1	5/8" Nylon spacers (standoffs) with 6/32 screws. Pack of 25 each.			
SPACER2	5/8" Nylon springlock spacers. Pack of 4.			
SPACER3	5/8" Metal spacers (standoffs) with 6/32 screws. Pack of 25 each.			
WM25	Magnetic cable tie mount. Accommodates standard zip ties. 16 lbs. holding force. Pack of 25.			





#### Security - Access - Fire - Surveillance

A global leader in power and data transmission, Altronix designs and manufactures innovative solutions that maximize overall performance and efficiency. Our power products and peripherals feature the quality, reliability and unparalleled customer support that have been associated with Altronix for over 35 years.

Made in the U.S.A. and backed by a Lifetime Warranty.

For more information please visit altronix.com

Our award winning customer service and technical department are here to help... Email: info@altronix.com or call 718.567.8181

Altronix.com offers a free online Trove System Design Tool to further simplify the product selection and design process:

www.altronix.com/system\_design\_tools/trove



SECURITY / ACCESS / FIRE / SURVEILLANCE